

Digital Receipt

This receipt acknowledges that Turnitin received your paper. Below you will find the receipt information regarding your submission.

The first page of your submissions is displayed below.

Submission author: I Gede Pasek Mangku

Assignment title: Article

Submission title: Stabilization of the quality and anthocyanin in strawberry p...

File name: e_quality_and_anthocyanin_in_strawberry_puree_during_sto...

File size: 752.58K

Page count: 8

Word count: 3,050

Character count: 14,835

Submission date: 22-Apr-2023 09:58AM (UTC+0700)

Submission ID: 2071871808



Stabilization of the quality and anthocyanin in strawberry puree during storage

by I Gede Pasek Mangku

Submission date: 22-Apr-2023 09:58AM (UTC+0700)

Submission ID: 2071871808

File name: e_quality_and_anthocyanin_in_strawberry_puree_during_storage.pdf (752.58K)

Word count: 3050

Character count: 14835

PAPER · OPEN ACCESS

Stabilization of the quality and anthocyanin in strawberry puree during storage

To cite this article: I G P Mangku and I N Rudianta 2019 J. Phys.: Conf. Ser. 1402 022063

6 View the <u>article online</u> for updates and enhancements.

You may also like

- The Utilization of Blue Swimming Crab (Portunus pelagicus) Waste Product, Lemi, as a Food Flavor A Y Sasongko, E N Dewi and U Amalia
- Enhancement of critical fields and current of MgB₂ by co-doping N Novosel, S Gali, D Paji et al.
- Sugar-mediated 'green' synthesis of copper nanoparticles with high antifungal activity
 Debajyoti Ray, Satadru Pramanik, Ranju Prasad Mandal et al.



1402 (2019) 022063

doi:10.1088/1742-6596/1402/2/022063

Stabilization of the quality and anthocyanin in strawberry puree during storage

I G P Mangku* and I N Rudianta

Food Science and Technology Faculty of Agricultural, Warmadewa University, Denpasar-Bali, Indonesia

*pasek mangku@yahoo.com

Abstract. During processing and storage of strawberry products like puree were often found some problems such as loss or change of red color anthocyanin, the formation of brown pigment and loss of ascorbic acid. The purpose of this research is to determine the best of precise dextrin concentration to stabilization of red color anthocyanin pigment and the quality during storage at temperature 10±2°C for 30 days. Randomized block designed used with dextrin concentration as treatments that consists of three levels with four replications. The treatments are, dextrin concentration 0.8%, 1.6%, and 2.4%. The data were analyzed using ANOVA and continued by LSD analyzed if the treatment given significantly effect. The result showed that the treatment of dextrin 1.6% having the highest of total product value 2.27 and produced strawberry puree with the best quality during storage at temperature 10±2°C for 30 days. The characteristics of the strawberry puree are anthocyanin concentration 23.67 mg/kg, total ascorbic acid 78.12 mg/100g, total soluble solid 13.23%, moisture content 79.88%, pH 3.16, red color intensity (a* value) +30.80, degree of lightness (L* value) 35.40, and total of microbe 21.6 x 103 cell/g.

5. Introduction

Strawberries are consumed mainly as fresh fruit but in addition, many other strawberry products such as juice, nectar, puree, and juice concentrate, as well as jam, are commercially available [1], natural dyes [2], and health as antioxidants [3]. Strawberry is a fruit that is very 12 ishable. This is to be one problem in the use of strawberries as an industrial raw material. To increase the shelf life and maintain the quality of strawberries it is necessary to process it into processed products that can be used as raw materials in the food industry but still have good quality during storage. One processed product that has not been widely developed by the food industry but is very much needed by the food industry is "strawberry puree".

The quality and stability of the color and anthocyanin in strawberry puree are affected by some factors such as structure and concentration of anthocyanin, pH value, temperature, light, and presence of capigments, metallic ions, enzymes, oxygen, ascorbic acid, sugar, and their degradation products [4]. The main problems are found the processing and storage of strawberry puree including of changed of red color, brown pigment formation, and loss of ascorbic acid [5].

Therefore, to stabilize the anthocyanin content, maintain the ascorbic acid content, and to prevent with pigment formation as well in the strawberry pure uning storage, requiring further research. This research has aimed to study the effect of dextrin to the quality and anthocyanin stability during storage.

Content from this work may be used under the terms of the Creative Commons Attribution 3.0 licence. Any further distribution of this work must maintain attribution to the author(s) and the title of the work, journal citation and DOI.

Published under licence by IOP Publishing Ltd

1402 (2019) 022063

doi:10.1088/1742-6596/1402/2/022063

2. Materials and methods

Strawberry fruit with the optimum ripe stage (red color) was used as material for producing of puree. The strawberry fruit has obtained in Batu Malang East Java-Indonesia. The step of produced strawberry puree consists of, cleaning of the strawberry fruit, sortation, blanching at 100° C for 45 seconds, trimming, destruction, evaporating, packaging, pasteurized, and storage in temperature $10 \pm 2^{\circ}$ C for 10, 20, and 30 days.

This research used of Experimental Complete Randomized Block Design with single treatment namely concentration of dextrin that consists of three levels including of 0.8%, 1.6%, and 2.4% with four replicates. The treatments of dextrin concentration applied when destruction step in strawberry processed.

During storage of the strawberry pure for 10, 20, and 30 days at $10 \pm 2^{\circ}$ C then the puree continued to analyze. Some parameters including of total of ascorbic acid, total soluble solids (TSS), moisture content, pH value, and microbe total were determined according to AOAC (2005) [6]. Anthocyanin concentration was analyzed by the pH differential method [7], red color intensity (a* value) and lightness (L* value) were measured by the colorimeter method [8]. The dates were analyzed by ANOVA. If the treatment has significantly affected (P<0.05) will be continued to the Least Significantly Difference test (LSD) 5% [9].

3. Result and discussions

3.1. Anthocyanin concentration

Anthocyanin content of strawberry puree after given treatment with dextrin concentration (13) ing storage at 10, 20, and 30 days at $10 \pm 2^{\circ}$ C as shown in Table 1. The dextrin concentration treatment has significantly affected (P<0.05) to the anthocyanin content of strawberry puree during storage at temperature $10 \pm 2^{\circ}$ C.

Table 1. The average of anthocyanin concentration of strawberry puree at several dextrin concentrations during storage at temperature 10 ± 2 °C.

Doutein Concentrations (9/)	Agthocyanin Concentrations (mg/kg)			
Dextrin Concentrations (%)	10 days	20 days	30 days	
0.8	34.31 a	30.17 a	24.37 a	
1.6	32.48 a	27.10 a	23.67 a	
2.4	27.86 b	19.43 b	15.91 b	
LSD 5%	1.95	4.34	2.15	

Table 1 showed that the anthocyanin content of strawberry puree is 15.91 mg/kg – 34.31 mg/kg. The highest anthocyanin content of strawberry puree storage for 10, 20, and 30 days was produced by treatment of 0.8 % dextrin namely 34.31; 30.17; and 24.37 mg/kg each. The addition of 0.8% dextrin to the strawberry puree will increase the stability of strawberry puree during 1 orage. The reason is the dextrin can absorb of the water in the puree due to 1 creased mobility of dissolved oxygen and free metal ions, therefore, the oxidation of an 1 ocyanin by dissolved oxygen and free metal ion can be reduced. According to Jackman and Smith, the stability of anthocyanin pigment can increase by reduced oxygen and metal ions [10].

1402 (2019) 022063

doi:10.1088/1742-6596/1402/2/022063

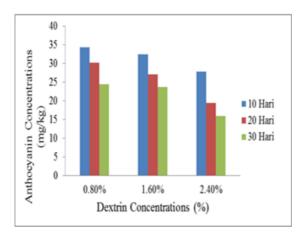


Figure 1. The effect of dextrin concentrations to anthocyanin content of puree during storage.

Figure 1 showed that the anthocyanin content of strawberry pure tends to decrease with longer storage and increasing of dextrin concentration. The longer storage of strawberry puree can increase the oxidation of anthocyanin compound and decompose to anthocyanin and glucose due to anthocyanin content will decrease. According to Kallio et al. that increasing of the hydroxyl group in anthocyanin will decrease the stability of anthocyanin [11].

3.2. The red color intensity and lightness

The highest red color intensity of strawberry puree was given by dextrin concentration 0.8% at 10 days storage (+ 33.15) and the lowest red color intensity was given by dextrin concentration 2.4% (+30.75). It is mean that the higher the red color intensity the higher of anthocyanin content in strawberry puree (table 2).

Table 2. The average of red color intensity and degree of lightness in strawberry puree at several dextrin concentration during storage at temperature $10 \pm 2^{\circ}$ C.

Dextrin Concentration	Red color intensity (a* value)		Degree of	Lightness	(L* value)	
(%)	10 days	20 days	30 days	10 days	20 days	30 days
0.8	+33.15 a	+28.65 a	+26.28 a	34.53	34.00	33.60
1.6	+32.65 a	+28.15 a	+25.78 a	34.10	33.60	33.40
2.4	+30.75 b	+25.80 b	+22.88 b	33.70	32.80	32.70
LSD 5%	1.68	0.86	0.86	1.10	0.42	0.47

Table 2 showed that the red color intensity decreased with increasing of storage periods. The degree of lightness of strawberry puree tends to decrease with the increasing of dextrin concentration applied. The treatment of dextrin concentration of 2.4% given the darkness of color of strawberry puree (33.70) than the dextrin concentration of 0.8% (34.53).

3.3. Total ascorbic acid

The higher total ascorbic acid contains strawberry puree were given by dextrin concentration 2,4% to all the storage times. This treatment showed difference significantly with the other treatments except for 1,6 % at 10 days of storage (table 3).

1402 (2019) 022063

doi:10.1088/1742-6596/1402/2/022063

Table 3. The average of total ascorbic acid of strawberry puree at several dextrin concentration during storage at temperature $10 \pm 2^{\circ}$ C.

Dextrin Concentration	Total ascorbic acid (mg/kg)			
(%)	10 days	20 days	30 days	
0.8	80.57 b	78.63 с	76.61 c	
1.6	82.51 a	81.46 b	78.12 b	
2.4	84.04 a	83.19 a	81.26 a	
LSD 5%	1.66	1.51	0.65	

Figure 2 should that the total ascorbic acid contains increased with increasing of dextrin concentration application. During storage, the total ascorbic acid decreased and the lower concentration of total ascorbic acid found at storage 30 days.

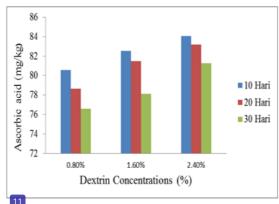


Figure 2. The effect of dextrin concentrations on the total ascorbic acid content of puree during storage.

3.4. pH value

The effect of dextrin concentration to pH value strawberry puree during storage at temperature $10\pm2^{\circ}C$ shown in Table 4. Table 4 showed that the highest pH of strawberry puree was given by dextrin concentration 0.8 % during storage but the lowest pH is given by 2.4 % of dextrin concentration. The increased of dextrin concentration that applied to the strawberry puree and the increased of storage times at temperature $10\pm2^{\circ}C$, the pH of strawberry puree produced tend to decrease during storage at 10, 20, and 30 days. The reason is dextrin can be used as substance by microorganism for metabolism and decomposed the substance to organic acid compound that can be reduced of pH strawberry puree. According to Lehninger, the higher ascorbic acid content can produce greater of H⁺ion [12].

Table 4. The average pH of strawberry pure at several dextrin, concentration during storage at temperature 10 ± 2 °C.

Dextrin Concentration	5	pН	
(%)	10 days	20 days	30 days
0.8	3.023 a	3.350 a	3.173 a
1.6	3.015 b	3.268 b	3.163 a
2.4	3.010 b	3.250 b	3.070 a
LSD 5%	0.006	0.034	0.189

1402 (2019) 022063

doi:10.1088/1742-6596/1402/2/022063

3.5. Total Soluble Solids (TSS)

The effect of dextrin concentration to total soluble solids (TSS) of strawberry puree during storage at temperature $10 \pm 2^{\circ}$ C shown in table 5. Table 4 showed that the highest TSS of strawberry puree were given by dextrin concentration 2.4% during storage but the lowest TSS were given by 0.8% of dextrin concentration.

Table 5. The average of total soluble solid of strawberry puree at several dextrin, concentration during storage at temperature $10 \pm 2^{\circ}$ C.

Dextrin Concentration	Total soluble solids (Brix)			
(%)	10 days	20 days	30 days	
0.8	13.80 b	13.38 с	13.08 b	
1.6	13.95 b	13.53 b	13.23 a	
2.4	14.00 a	13.75 a	13.50 a	
LSD 5%	0.11	0.12	0.23	

In table 5 above showed that the increased of dextrin concentration and storage times applied to the strawberry puree at temperature $10 \pm 2^{\circ}\text{C}$, the TSS of strawberry puree produced tend to increase during storage at 10, 20, and 30 days. The reason is dextrin is the oligosaccharide compound that consists of glucose which waters soluble, due to increase of total soluble solids in strawberry puree. Polysaccharides that added will condense with anthocyanin to form a complex compound that can increase the color and stability of promo for in the anthocyanin pigment [12].

3.6. Moisture content

The effect of dextrin concentration to a moisture content of strawberry puree during storage at a temperature 10 ± 2 °C shown in Tabel 6. In table 6 showed that the lowest moisture content of strawberry puree was given by dextrin concentration 2.4 % during storage but the highest of moisture content were given by 0.8 % of dextrin concentration.

Table 6. The average moisture content of strawberry pure at several dextrin concentration during storage at temperature 10 ± 2 °C.

Dextrin Concentration	Moisture content (%)		
(%)	10 days	20 days	30 days
0.8	79.60 a	80.86 a	81.66 a
1.6	78.16 b	79.01 a	79.88 b
2.4	76.37 c	76.83 b	77.99 c
LSD 5%	0.79	1.91	1.70

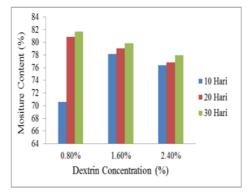


Figure 3. The effect of dextrin concentrations to a moisture content of puree during storage.

1402 (2019) 022063

doi:10.1088/1742-6596/1402/2/022063

Figure 3 showed that the increased of dextrin concentration applied to the strawberry puree, the moisture content of strawberry puree produced tend to decrease during storage at 10, 20, and 30 days. The reason, dextrin is consists of glucose units that can be chelated of water in puree, therefore the moisture content of strawberry puree decreased. Figure 4 showed that the moisture content of strawberry puree tends to increase during storage of 30 days at $10 \pm 2^{\circ}$ C. This reason is decomposed of a complex compound to simple compound and water, therefore an increase of moisture content of strawberry puree during storage.

3.7. Total of microbe

The effect of dextrin concentration to a total of the microbe of strawberry puree during storage at temperature $10 \pm 2^{\circ}\text{C}$ shown in Table 7. In table 7 showed that the lowest microbe total of strawberry puree was given by dextrin concentration 1.6 % during storage but the highest of microbe total was given by 0.8 % of dextrin concentration.

Table 7. The average of Microbe total of strawberry pure at several dextrin concentration during storage at temperature 10 ± 2 °C.

Dextrin Concentration	Total of Microbe (sell/g)			
(%)	10 days	20 days	30 days	
0.8	1.6 x 10 ⁵ a	2.5 x 10 ⁵ a	5.3 x 10 ⁵ a	
1.6	$2.4 \times 10^{3} b$	$9.1 \times 10^{3} \text{ b}$	$21.6 \times 10^3 \text{ b}$	
2.4	$2.1 \times 10^4 \text{ b}$	$3.4 \times 10^4 \text{ b}$	11.9 x 10 ⁴ b	
LSD 5%	1.04	1.02	0.81	

In table 7 showed that during storage of strawberry puree the total of microbe tends to increase. The reason is due to during storage the moisture content increased and nutrients available in strawberry puree, therefore, can promote microbe growth in the puree. According to Gaman and Sherrington that all microbes need water and nutrients to grow and to survive their life [13].

4. Conclusions

The result showed that the treatment of dextrin 1.6% having the highest of total product value 2.27 and produced strawberry puree with the best quality during storage at temperature $10\pm2^{\circ}$ C for 30 days. The characteristics of the strawberry puree are anthocyanin concentration 23.67 mg/kg, total ascorbic acid 78.12 mg/100g, total soluble solid 13.23 %, moisture content 79.88%, pH 3.16, red colour intensity (a* value) +30.80, degree of lightness (L* value) 35.40, and total of microbe 21.6 x 10^{3} sell/g.

References

- [1] Abdel-Hady M M, Attia G Y and Ali A M 2014 Egypt. J. Agric. Res, 92 (1) 323-335
- [2] Bridle P and Timberlake F 1997 Anthocyanin as Natural Food Colorists-Selected Aspects Food Chemistry (Eds. P.M. Fingles, J.I. Gray and J.P. Roozen) 60(3) 103-107
- [3] Kotecha P M and Madhavi D L 1995 Berries In Hand Book of Fruit Science and Technology Production, Composition, Storage, and Processing (Eds. Salunkhe D K and Kadam SS) Marcel Dekker, Inc. New York, Basel
- [4] Mazza G and Miniati E 1993 Anthocyanins in fruits, vegetables, and grains (London: CRC Press)
- [5] Mangku I G D P and Rudianta I N 2018 Sustainable Environment Agricultural Science (SEAS) 2(2) 107-113
- [6] Horwitz W, Chichilo P and Reynolds H 1970 Official methods of analysis of the Association of Official Analytical Chemists Official methods of analysis of the Association of Official Analytical Chemists
- [7] Nollet L M L 1996 Hand Book of Food Analysis 2nd Ed (Marcel Dekker, Inc.: New York)
- [8] Machado P S, Fulcrand H, Souquet J M, Cheynier V and Moutounet M 1996 Journal of Food Science. 61(5) 938-941
- [9] Steel R G and Torrie J R 1991 Prinsip dan Prosedur Statistik (Gramedia Pustaka Utama: Jakarta)

1402 (2019) 022063

doi:10.1088/1742-6596/1402/2/022063

- [10] Jackman and Smith 1992 Anthocyanin and Betalains In natural Food Colorants (Eds. G A F Hendry and J D Houghton) (Van Nostrand Reinhold: New York) 183-217
- [11] Kallio H, Pallasaho S, Karppa J and Linko R R 1986 Journal of Food Science 51(2) 408-410
- [12] Lehninger A L 1996 Principles of Biochemistry (Worth Publishing Inc. New York)
- [13] Gaman P M and Sherrington K B 1989 The Science of Food An Introduction to Food Science, Nutrition, and Microbiology. 2 Ed (New York: Pergamon Press)

Stabilization of the quality and anthocyanin in strawberry puree during storage

ORIGIN	ALITY REPORT	
SIMIL	7% ARITY INDEX 16% 11% PUBLICATIONS TO STUDENT PA	.PERS
PRIMAI	RY SOURCES	
1	ejournal.warmadewa.ac.id Internet Source	4%
2	eprints.umsida.ac.id Internet Source	3%
3	earchive.tpu.ru Internet Source	2%
4	Arif Nuryawan, Ridwansyah, Eka Mulya Alamsyah, Ragil Widyorini. "Starch based adhesives made from durian seed through dextrinization", IOP Conference Series: Materials Science and Engineering, 2020 Publication	1 %
5	www.ijpsonline.com Internet Source	1%
6	Debajyoti Ray, Saptarshi Chatterjee, Keka Sarkar, Swati De. "Silver nanoparticles in hydrogels and microemulsions—a comparative account of their properties and bio-activity", Materials Research Express, 2014 Publication	1%

7	docplayer.net Internet Source	1 %
8	jairjp.com Internet Source	1 %
9	nlist.inflibnet.ac.in Internet Source	1 %
10	Submitted to University of Surrey Student Paper	1 %
11	Raseetha, Siva, Sze Ying Leong, David John Burritt, and Indrawati Oey. "Understanding the degradation of ascorbic acid and glutathione in relation to the levels of oxidative stress biomarkers in broccoli (Brassica oleracea L. italica cv. Bellstar) during storage and mechanical processing", Food Chemistry, 2013. Publication	1 %
12	china.iopscience.iop.org Internet Source	<1%
13	British Food Journal, Volume 114, Issue 6 (2012-06-19) Publication	<1%
14	D. Surtina, R.M. Sari, T. Astuti, A.H. Kusuma. " The Effect of Using Some Kind of Manure on the Content of Dry Matter, Organic Matter and Crude Protein of Elephant Grass Cv.	<1%

Taiwan () on the First Harvest ", IOP Conference Series: Earth and Environmental Science, 2019

Publication

15

Yuniar, Martha Aznury, Sofiah, Meilianti. "Modification of Starch from Taro Tubers with Hydrolysis Acid As the Adhesive", Journal of Physics: Conference Series, 2020

<1%

Publication

Exclude quotes

On

Exclude matches

Off

Exclude bibliography